

Engineered Concrete Products for Infrastructure, Water, Sewer and Duct Applications.



















Amiantit Oman Concrete
Products (AOCP) is a company
formed by Amiantit Oman
Company LLC which was
incorporated in 1974 by the
Royal Decree of His Majesty
Sultan Qaboos bin Said, and
as of now is one of the largest
manufacturing Companies
in the private sector in the
Sultanate of Oman.



Amiantit Oman belongs to the H.E. Dr. Omar Bin Abdul Muniem Al Zawawi Establishment and the Shaikh Suhail Bahwan & Saud Bahwan Groups, two leading business houses of Oman. The Company won His Majesty's Award for being one of the best five factories in Oman for the years 1993, 2000, 2003 and 2004. It has also been selected by the Ministry of Commerce and Industry for the Best Industry Certificate for the years 1995,

1996, 1997, 1998, 1999 and 2001. Amiantit has received His Majesty's Best Factory Shield for 2011.

Amiantit Oman Company manufactures Pipes in uPVC, High Density Polyethylene, Reinforced Concrete, Prestressed concrete cylinder Pipes, Reinforced Concrete



Manholes and Reinforced Concrete Box Culverts, GRP & GRC Building Products and Roto-moulded products.

The Company's quality and Environment Management system have been accredited with ISO 9001, ISO 14001 & OSHAS 18001 respectively by M/s. Det Norske Veritas. The Company implants quality into each stage of the manufacturing of its products. Each Division is committed to

compliance with international standards and internal requirements through their Quality Assurance & Quality Control procedures. Amiantit Oman has been awarded the "OMANI QUALITY MARK" by Govt. of Oman.

Amiantit has always strived for quality and has tied up



with Munro Limited of Canada for setting up Amiantit Oman Concrete Products. Originally founded in 1957, Munro Concrete Products Ltd. is a company continuously driven to produce the highest quality drainage and water transmission products. With 25,000 square meter manufacturing facility, located 75 kilometres north of Toronto, Munro is the largest single combined gravity and pressure pipe plant in North America.



# **INDEX**

Amiantit Timeline and products development	3	Quality Control,	21
Technology	6	Environment Health & Safety	
Reinforced Concrete Gravity Pipes & Jacking Pipe	8-10	Inspection & Testing	22
Manholes for Sewer and Storm Water	11-13	Loading & Delivery	23
Reinforced Concrete Box Culverts	14		
Prestressed Concrete Cylinder Pipes	15-18	Installation Guide	24-25
Case Study	19-20		





# AMIANTIT TIMELINE AND PRODUCTS DEVELOPMENT

#### **PVC PIPES:**

- First to introduce PVC pipes in Oman (1977)
- UPVC pipes BS 3505 1/2" to 8" up to class E (15 bar)
- BS 4514 Grey Soil pipe, BS 4660 & BS 5481 Golden Brown drain pipe, BS 5255 waste pipe Electrical conduits from DN 16mm to DN 50mm
- J series pipe & pipes as per DIN 8061 & ASTM
- Sizes range from 50 mm to 315 mm OD

#### **GRP PRODUCTS:**

- GRP Products Licensee of Yamaha (Japan)
- Designed and installed several landmarks in the region
- Product range includes architectural building components, modular housing, enclosures, storage tanks, etc.



#### **GRC PRODUCTS:**

- We are the first company to manufacture GRC products in Oman in 1983
- Furthered the cause of preserving local architecture and heritage
- Recognition from GRCA for dome on Sultan Qaboos Grand Mosque

#### **ROTO MOULDING:**

- State of the art facilities
- UV stabilized products with immense flexibility
- Extensive product range includes water tanks, refuse, handling systems, road barriers, road cones, planters, fertilizer and fish tanks, beverage containers etc.



#### **PE LINERS:**

- HDPE liners for CS pipeline for PDO
- HDPE liners up to 48"
- Total solution to mitigate corrossion



#### HDPE:

- Another first from Amiantit Oman HDPE pipes
- License and technical know-how from KWH, Finland
- Versatile, lightweight pipe technology diameters up to 1200mm for pressure pipes and up to 3500mm for non-pressure
- First in the world to make a PE pipe of 3.5 M diameter
- Offering range of PE Tanks and Manhole systems









FULLY AUTOMATED HIGH SPEED PRODUCTION LINES WITH CONTROL ON DESIGN MIX



CAPABILITY TO MANUFACTURE LARGE DIAMETER PRESSURE AND GRAVITY PIPES





STATE OF THE ART PIPE, MANHOLE AND BOX CULVERT PRECAST MOULDS AND MACHINES TO PRODUCE UNIFORM AND CONSISTENT PRODUCTS



GRP AND HDPE LINED MANHOLE AS PER HAYA AND MRME STANDARDS FOR SEWER APPLICATIONS



# Amiantit Oman Concrete Products plant is strategically located in Rusayl Industrial Area close to The Sultanate's vibrant and developed capital city MUSCAT, making it geographically advantageous to supply within Oman and also exporting into Gulf and other adjacent countries.

Our parent company's humble and dedicated presence in the Sultanate's infrastructure growth has given us the knowledge bank and work experience in the region which dates back to 1977. This giving Amiantit an edge in local and GCC markets where we already are a leader in PVC & HDPE pipes.



The Manufacturing Process is driven with cutting edge technology and aptly trained teams who formour corestrength in delivering the right product to support your infrastructure needs. Established processes and systems which are integral part to parent company Amiantit Omans vision.

# **TECHNOLOGY**



MBK Cage Welding Machine can make cages in diameters ranging from 300 millimeters to 3600 millimeters.



Our Skako Concrete Batch Plant can produce enough concrete to support the product demand not only in the Sultanate but also in the entire Gulf region.



Schlüsselbauer vertical cast equipment capable of making Pipes, Box Culverts & Manholes. Besser Packerhead vertical cast pipe equipment capable of making pipes up to 6 meters lay length.



We are equipped with world class **Quality Control laboratory** with installed testing machines like Hydrotest and D-Load testing machines.





# RC PIPE, RC JACKING PIPE, MANHOLE & BOX CULVERT MAKING PROCESS



STEEL REINFORCEMENT READY FOR CASTING



**PIPE CASTING IN PROGRESS** 



**DEMOULDED PIPE HANDLING SYSTEM** 



**PIPES IN CURING** 



Pipes are manufactured confirming to approved standards in the state of the art moulds from Schlusselbauer Austria



# **REINFORCED CONCRETE PIPES AND CULVERTS**

<b>RCP Gravity Pipe</b>
Inside Diameter
ID (mm)
300
450
500
600
700
900
1000
1200
1500
1800
2000
2100
2200
2400
2500
2800
3000
3600

Reinforced Concrete Pipes are used commonly in system like sewerage, drainage, culverts and other irrigational facilities involving low pressure water supply.



Lining of concrete pipes with various materials available in market today via., HDPE, PVC or GRP make these the most suited pipes to withstand many kinds of aggressive fluid flows which even steel pipes may fail to offer in the longer run.

- Pipes Produced in compliance to BS 5911- Part 100, BS EN 1916
- ASTM C76M for the Reinforced Concrete Culvert, storm drain & sewer pipe
- ASTM C316M for low head pressure pipes
- ASTM C443 M Joints for circular concrete sewer and culvert pipe using rubber gasket. Project Specific requirements are complied on request



RC PIPE ASSEMBLY TESTING



RC PIPE RUBBER RING JOINT WITH SELF LUBRICATING RING



# PIPES ARE MANUFACTURED IN STANDARD SIZES

Reinforced Concrete Pipes			
Inner Diameter in millimeters	Outer Diameter in millimeters	Wall Thickness in millimeters	Approximate Weight in Kilograms *
300	440	70	537
450	610	80	875
500	670	85	1038
600	790	95	1385
700	910	105	1772
800	1020	110	2014
900	1140	120	2488
1000	1260	130	2881
1200	1470	135	3541
1500	1800	150	4913
1800	2160	180	7069

<sup>\*</sup> Above data is subject to change, Pipe data for diameters above 1800mm up wards to 3600mm will be provided on project request.

<sup>\*</sup> Weights are representative for 2.5 meters RC pipe.





# REINFORCED CONCRETE JACKING PIPES FOR MICRO TUNNELLING

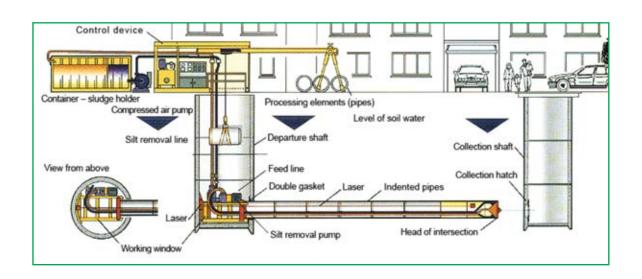
Reinforced Concrete Jacking Pipes are used for Micro tunnelling. These pipes are available up to 3.6 meter in Dia and come with 3 variations - Unlined & Uncoated, HDPE Lined & GRP Lined for Sewer & Storm water applications with external coating if required. Self lubricated Rubber Rings provide ease of installation. Pipes are designed to fit the micro tunnelling machines commonly available.

\* Loads Designed as per BS 5911 Factor of Safety =2.5 is representative.

Pipes are produced to comply BS and ASTM standards.

Reinforced Concrete Pipes		
Inner Diameter in millimeters	Allowable Jacking Load in tons*	
450	184	
500	253	
600	344	
700	450	
900	653	
1000	794	
1200	950	
1500	1332	
1800	1944	
2000	2436	

\* AOCP offers Engineered solutions as per the project requirement, different pipe sizes with different jacking forces on request. Safety Factors above 2.5 can also be provided and pipes can be designed accordingly. Diameters above 2000mm are available based on project requirements.





# **AOCP MANHOLE SYSTEM**

AOCP Manhole System includes a comprehensive range of diameters. Mono bases with benching, riser of different heights, reducer slabs, concrete top slab cover options, with accessories like step ladder, Stanchions, joint sealants & clamps. The joint interlocking profiles of the manhole make the installation quick and effective. The use of effective sealing material between the sections makes the system watertight.



MH Monolithic Base*			
Inside Diameter ID (mm)	Outside Diameter OD (mm)	Wall Thickness (mm)	
1200	1470	135	
1500	1800	150	
1800	2160	180	

<sup>\*</sup> Representative sizes, other sizes can be offered as per project requirements.



#### **Features**

- Strength and durability
- Manufactured to local & international standards
- Reinforced & Modular precast system
- Ports like HDPE, GRP or PVC are provided for ease of installation
- HDPE, GRP or PVC liners can be provided

#### **Benefits**

- High resistance to infiltration and leaking
- Able to meet design requirements
- Economic overall compared to cast in-situ structure
- Reduced construction time with fewer traffic hold-ups, when compared to cast in-situ structure

#### **Applications**

- Storm water Manholes
- Sewer Manholes
- Pipeline iunctions
- Pipeline direction changes
- Catch pitts
- House connection chambers

Manholes ranging from Small, medium & large sizes i.e. 1200, 1500 & 1800mm diameters. We cast manholes of different sizes as per the project requirement.



The riser system is a shaft made with various height sections depending on the requirement of depth to invert level, generally decided by the surveyor or the Engineer at site. AOCP ships the riser components, rubber ring and monobases as per the individual site requirements. Thus making it JUST In TIME for the project management teams.

Standards to which we can manufacture:

BS 5911-3

BS EN 1917: 2002

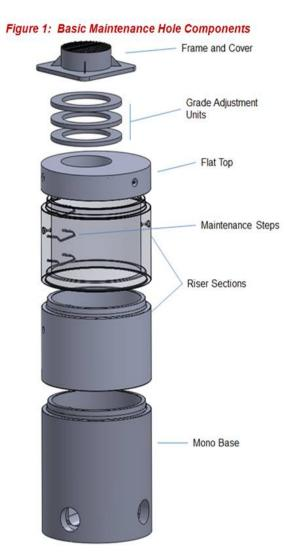
ASTM C 478

Precast manholes are preferred for greater depths due to their inherent strength, structural integrity and solution for buoyancy issues rises with water table

Precast Manholes can be manufactured unlined, HDPE lined, GRP lined depending on project requirements.



Concrete Manholes come with cover slab which is not the case with other types of Manholes





The joints are tested as per pressure requirements of the project

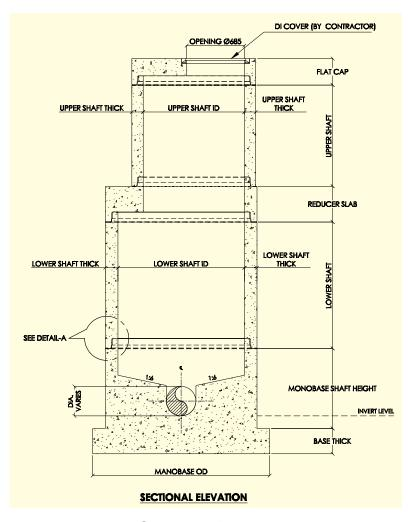


# **AOCP MANHOLE SYSTEM**

- Safety & Economy: Amiantit Manhole System offers safe construction environment by reducing the risk of working in confined spaces and you can avoid additional concrete surround which is a present practice. This reduces your overall excavation foot print and associated overhead.
- **Rapid Construction:** Precast system results in rapid construction by eradicating the need mobilization & deployment for wet cast on site jobs.
- Manhole Designing: Manholes are designed asper site requirement.
- **Joint System:** The entire system is made water tight by way of reinforced concrete wall's inherent property and provision of rubber ring at joints.
- **Reduces Risk:** No water admission into sewerage network reduces risk The combination of a thick concrete wall and sealed rubber joint is sure to withstand ground water head pressure.
- Joint Design: Our joint design ensures perfect load distribution.
- Lifting System: Lifting system is included while casting which eases handling.

#### **WE CURRENTLY COMPLY TO:**

- Oman Wastewater Services Company Specification - HAYA
- MRME
- Salalah Sanitary Drainage Services Company Specifications
- MOTC
- BS EN 5911-3
- BS EN 1917: 2002
- ASTM C 478
- ADSSC Abu Dhabi
- ADWEA Abu Dhabi
- Ashghal Qatar
- Ministry of Work Bahrain
- Other Project specific guidelines are followed as directed



Schematic Diagram



## **BOX CULVERT**



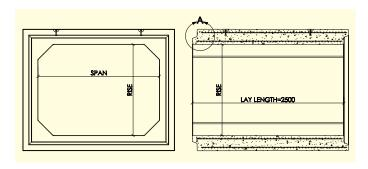


Keeping in mind the region's infrastructure projects, Engineers at AOCP have come up with standard designs which meet the client body requirements, Oman highway design standards. Our engineering team can work with you to design the exact precast concrete culvert you need to achieve project objectives. In our state-of-the-art manufacturing facility, we manufacture all products under controlled conditions. You get consistent quality, long performance life and cost advantage on overheads and time.

#### **Application**

Conveyance of storm water from urban developments. Designed for gravity flow of fluids. Can be used as small bridges and culverts for stream crossings where natural stream bed does not have to be maintained

**The advantage** precast concrete culverts offers over the cast in site structure is due to quick delivery, consistency in quality and dimensions, reliability of the product.



Custom Sizes are made to order Fittings are manufactured in-house on fully automated machines.

#### **WE CURRENTLY COMPLY TO:**

- Ministry of Transport & Communication specifications. (MOTC Oman ) Oman Highway Design Standard
- Directorate General of Roads & Land Transport (DGR Oman)
- BS EN 14844: 2006
- ASTM C1433M-10
- Other Project specific guidelines are followed as directed

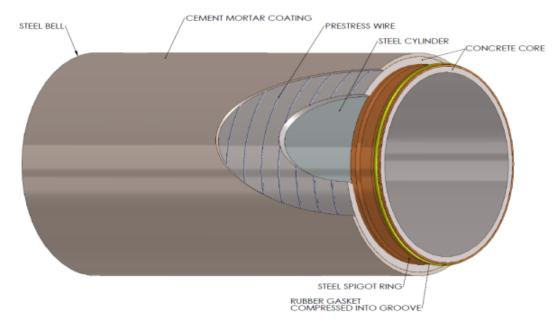
Box Culvert			
Span x Rise (mm)	Lay Length (mm)	Wall Thickness (mm)	
2000x1500	2500	250	
2000x2000	2500	250	
2500x2000	2500	250	
2500x2500	2500	250	

Representative sizes, other sizes are available on request.

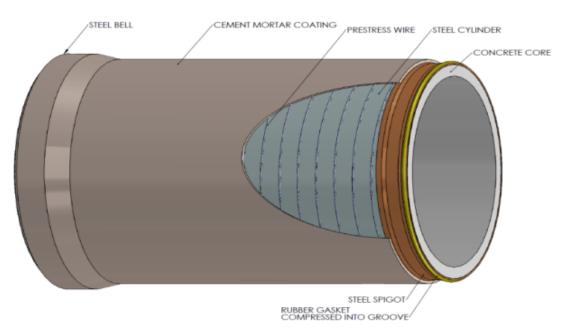


# PRESTRESSED CONCRETE CYLINDER PIPES

AOCP embarks to bring economy in water and fluid transmission & distribution business replacing the age old and expensive Ductile Iron pipes with PCCP first time in the region. The pipe and its fittings manufactured right here in Oman.



# PRESTRESSED CONCRETE EMBEDDED CYLINDER PIPE for sizes above 1400 mm



PRESTRESSED CONCRETE LINED CYLINDER PIPE for sizes below 1400 mm



#### Prestressed Concrete Lined Cylinder Pipe is used for following applications:

- Treated Sewage Effluent Mains
- Transmission Mains
- Subaqueous Line
- Distribution Feeder mains
- Treatment plant piping
- Raw Water intake and Discharge lines
- Industrial Pressure Lines
- Cooling Water lines
- Gravity Sewer Mains

Prestressed Concrete Lined Cylinder Pipe						
Pipe Diameter (mm)	Core Thickness (mm)	Joint Depth (mm)	Joint Diameter (mm)	Bell Outside Diameter (mm)	Barrel Outside Diameter (mm)	Core Length (mm)
600	50	115	712.7	811	750	6000
800	50	115	912.7	1011	950	6000
1000	65	115	1142.7	1241	1180	6000
1200	75	115	1350	1453	1400	6000
1400	80	125	1598.2	1679	1626	6000





The pipes are used generally for pressure flow applications, a large variant of pressure ratings are offered. Standard pipes can be offered up to 25 Bar pressure and above that project specific details are provided on request.

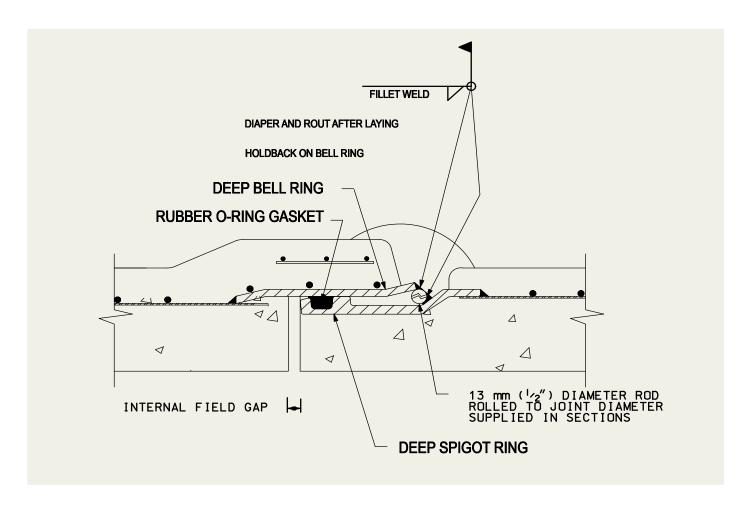
Compliant with BS EN 642, BS EN 649 and AWWA C301 (L) Joint depicted above shows Deep Joint Bell/Spigot. Restraint joints also available (Snap Ring Bell & Harness Joints)



# **PCCP - JOINTS**

PCCP produced with flexible rubber-gasketed push-on joints
Mechanically restrained joints to resist pipeline thrust are available
C-Clamp, Snap-Ring and the Bell Bolt

Joints can be pressure tested with air immediately after field assembly to verify the gasket seal



#### **PCCP STANDARDS**

The manufacturing plant and the products are subject to standards.

#### Plant is certified to:

Lloyd's Register Quality Assurance Compliance Audit and Certification Program

#### Product meets standards:

American Water Works Association AWWA C301 for manufacture AWWA C304 for design





# **PCCP ON FIELD**



Major savings are achieved compared to Ductile Iron Pipes in large sizes



## **CASE STUDY**

AOCP plans to actively participate in providing project solutions rather than just being your product supplier.

#### **Burloak Water Purification Plant**

#### Challenge

The construction of a water intake line 1.4km out into Lake Ontario composed of 1800mm diameter concrete pressure pipe was necessary. The pipe had to be connected at the shoreline to a tunnel and water had to be piped a further 1.3km inland to the Burloak Water purification plant in Oakville.

#### Solution

An alternative solution proposed by the design engineer combined a tunnel with a marine pipeline in the lake. The combination allowed for a shallower tunnel and reduced the depth of the access shafts. Munro supplied 1100m of 6 m long, 1800mm diameter C301 concrete pressure pipe and fittings.

Our Technology Partner Munro custom designed a chamber to connect the pressure pipe intake line to the tunnel. The chamber incorporated steel bell and spigot joints for a watertight fit. Munro worked with H & R Hydro-Pull to introduce Hydro-Pull technology. The Hydro-Pull used pressure differentials between the inside and outside of the pipes enabling the contractor to assemble the pipe with jointing times between 4 to 6 seconds

#### Outcome

As a result of the alternative concept, the city saved more than 6 million dollars from the base bid. The work was completed on a tight schedule of 30 months.









# PRECAST CONCRETE BOX CULVERT

Precast Boxes installed upright for storm sewer



AMIANTIT OMAN CONCRETE PRODUCT BOX CULVERT GETTING INSTALLED IN CYCLE PHET DAMAGED AREAS

#### Challenge

Cyclone damaged unleveled ground Construction of Box Culverts in best possible time to enable traffic back on the roads.

#### Solution


Amiantit's team came up with Precast concrete Box Culvert precast Box Culverts ready to install while the site is made saved on time and cost. ready.

#### Outcome

installed in the site and contractor



# **QUALITY CONTROL, ENVIRONMENT HEALTH & SAFETY**



Amiantit Oman is certified with ISO 9001: 2000, ISO 14001: 2004, OHSAS 18001: 2007.

Our commitment to process, quality, environment, health and safety are uncompared as we continuously focused on ways to improve and better our surroundings at work place

Our Batching plant comes with controlled dust emission system which is a example of our commitment towards environment and our employees. The internal and external coatings are done under well supervised and safe condition.

The team at our plant ensure all the parameters and specifications are met even before sourcing the raw material and the product in this production cycle goes through various checks before being delivered to customer.

The parent company adheres to stipulated quality control norms and undergoes regular audits. It is certified with ISO Company has also bagged the Sultanate's Best factory Award for several years.



ISO 14001: 2004

ISO 9001: 2000

OHSAS 18001: 2007







# IN HOUSE TESTING AND LABORATORY FACILITIES

AOCP follows ISO oriented systems and implements the same at every stage in the process to bring out the best product.

The process starts right from the material sourcing, identification of certified and long term regional suppliers. Segregation of the material is done to ensure proper transfer to production and record keeping. Areas are earmarked for each operational activity.

Tests are carried out as per the approved Inspection and Test Plans on the raw material as well as the casted concrete products before dispatch to sites. Inventory is stored and monitored to ensure the material is utilized as per its specified shelf life.

Fully equipped in-house laboratory services gives AOCP the edge to offer testing in sync with production cycle without causing delays and as well gives client and their consultant a reference point to perform tests and verify the results.

S. No.	DESCRIPTION OF TESTS
А	Concrete
1	Compressive strength of concrete cubes/cylinder
В	Aggregates & Raw Material tests
1	Wet sieve analysis
2	Dry sieve analysis
3	Clay, silt and dust/material passing 75 µm sieve
4	Flakiness & Elongation index
5	Finess modulus of aggregate (Including dry sieve analysis)
С	Pipe/Manhole
1	D-load test
2	Hydro static test
3	Pull out test
4	Concrete cover



HYDROSTATIC PRESSURE TEST FOR JOINTS



D LOAD TEST



# **LOADING & DELIVERY**

Once the products curing period is completed, according to the loading sequence as per the site requirements the products will be loaded on trailers with overhead cranes using certified chain slings. Wooden supports are provided for the proper seating of the products on the trailer. All the products on the trailer are secured with lashings tightened to the trailer hooks. The tightened lashings coming in contact with the products will be protected to avoid damages. The loading foreman ensures that the products loaded are in accordance with the erection sequence and also in a safe manner. The driver will be provided with the delivery note and site permit if any.

After reaching the site, driver contacts the site-in-charge. Thereafter it is the responsibility of the contractor to take care for unloading & stacking.

#### For proper handling:

- Use lifting device
- Use of construction equipment should be monitored closely
- Stockpile pipe on site in accordance to manufacturer recommendations.
- Minimize pipe movement on site to avoid damage to pipe
- Store along trench whenever possible so as to ease in open cut installation








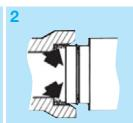
#### **INSTALLATION GUIDE**

This manual is intended as a guide and is not to supersede the project specifications.





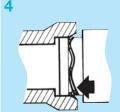
Carefully clean all dirt and foreign substances from the joining surfaces of the bell or groove end of pipe.



Improperly prepared bell jointing surface may prevent homing of the pipe.



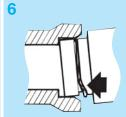
Lubricate bell jointing surface liberally. Use a brush, cloth, sponge or gloves to cover entire surface. Only approved lubricant should be used.



A bell not lubricated or improperly lubricated may cause gasket to roll and possibility damage the bell.



Carefully clean spigot or tongue end of pipe, including the gasket recess.



Improperly prepared spigot and gasket recess may prevent gasket from sealing properly.



Lubricate the spigot of the pipe, including the gasket recess.



Gasket may twist out of recess if lubricant is insufficient.



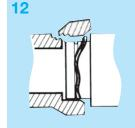
Lubricate the o-ring gasket thoroughly before it is placed on the spigot or tongue.



Excessive force will be required to push the pipe to the home position if gasket is not well lubricated



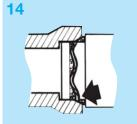
Fit the gasket carefully. Equalize the rubber gasket stretch by running a smooth, round object, inserted between gasket and spigot, around the entire circumference several times.



Unequal stretch could cause bunching of gasket and may cause leaks in the joint or crack the bell.



Align bell and spigot of pipes to be joined. Before homing the joint, check that the gasket is in contact with the entry taper around the entire circumferene Make sure pipe is aligned.



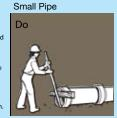
Improper alignment can dislodge gasket causing leaks or possibly break the bell.

Alternately we also provide self lubricating rubber gaskets


#### **Jointing Procedures**

Don't
Joint should not
bounce back
when homing
pressure is
removed. If this
occurs, it may
be an indication
of an improperly
installed joint.

e Wedge bar against a wood block placed horizontally across the bell end of the pipe. Pressure on the bar pushes the pipe into the home position.

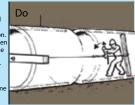


Mechanical pipe pullers or "come-along" devices are anchored to an installed pipe section several sections back and connected by a cross beam to the section to be installed. By mechanical force, the joint is brought into the home position.



Join by placing a dead man blocking inside the installed pipe several sections back from the last installed section. This is connected to a wooden cross beam placed across the bell end of the pipe section being installed by a chain or cable and mechanical pipe puller. By mechanical force, the joint is brought into home position.

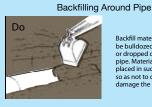
Large Pipe



Don't
Shoving pipe sections together with excavating equipment should be avoided unless provisions are made to prevent localized overstressing of the pipe joint.

#### Backfi lling

Approved backfill material should be placed carefully along the pipe and compacted under the haunches. Material should be brought up evenly in layers on both sides of the pipe.



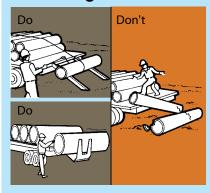
Backfill material should not be bulldozed into the trenct or dropped directly on the pipe. Material should be placed in such a manner so as not to displace or damage the installed pipe.



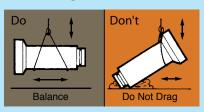
Backfill material should be readily compactible and job excavated material and shoul not contain large stones, boulders, frozen lumps or other objectionable material. Backfill should be placed and compacted in layers as specified.



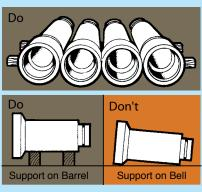
#### **Unloading**



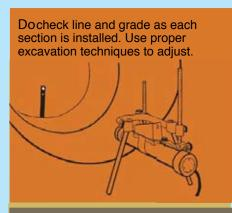
# **Handling**



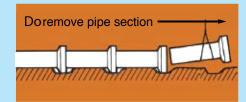
# **Stockpiling**




# **Alignment Line and Grade**



Don't push, pound or rock installed pipe with excavator bucket to establish grade.

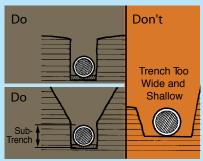


Don't adjust pipe alignment or grade with pipe in the home position.

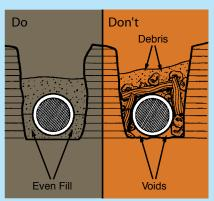


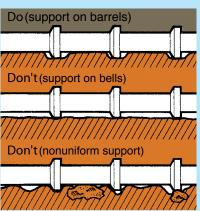
Don't operate heavy construction equipment over the pipe until adequate cover is in place.

# **Excavation and Foundation Preparation**



## **Pipe Bedding**







# **Amiantit Oman Concrete Products LLC**

P O Box 417, Postal Code 111, Sultanate of Oman Tel: 24445800, Fax 24446611 E-mail: amian@omzest.com www.amiantitoman.com